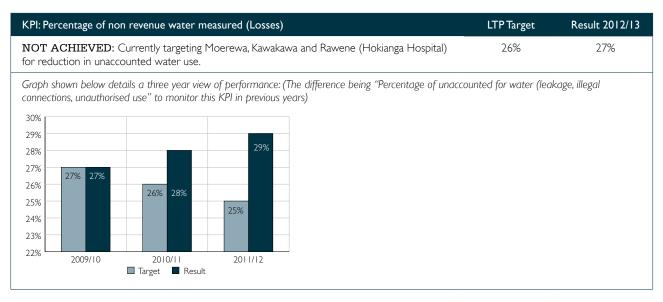
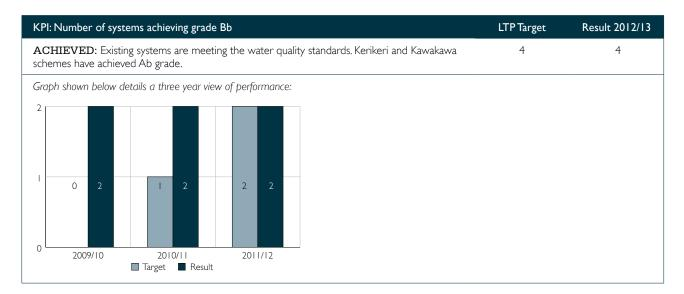
Community Outcome: A Safe and Healthy District and a Sustainable and Liveable Environment

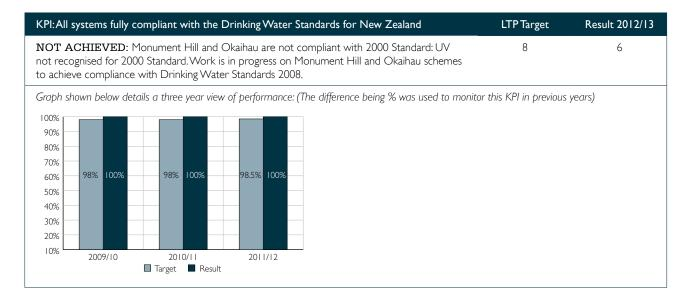
About this Outcome: Treated drinking water supplies conform to established public health standards and water treatment does not adversely affect the environment.

Actual achievements against the Key Performance Indicators (KPI) and targets that the Council uses to monitor levels of service are detailed below:



KPI: Compliance with consented water take limits, maximum number of fails per month	LTP Target	Result 2012/13
ACHIEVED: Under Limit. One breach at Monument Hill.	5	I
* KPI above is new in the LTP 2012/13. Unable to provide a three year view of performance.		





KPI: To reduce number of bursts per km of pipe					Result 2012/13
			nth. Future asset condition monitoring e accurate targeted replacements.	< 6	19
	details a three year vie g "Reduction in number 0.53 0.44		f þiþe" to monitor this KPI in previous years).		
0 2009/10	2010/11 □ Target ■ Result	2011/12	_		

KPI: Percentage of urgent RFS (4 hours) responded within timeframe			LTP Target	Result 20 95%
ACHIEVED: 233 incidents attended with 10 not resolved within the time frame.		93%		
Graph shown below de	etails a three year view	v of performance:		
100%	·			
90%				
80%				
70%				
60% - 91% 98% -	91% 96%	92% 97%		
50%				
40%				
30%				
20%				
10% 2009/10	2010/11	2011/12		
2007/10	Target Result			